

# E-PACE

ENTER swipe to interact



With its assertive looks, muscular form and dramatic curves, E-PACE builds on our past and points towards our future.

"A truly focused interior with the most up-to-date connected technology, rich colourways and exclusive details. E-PACE's new cockpit has been refined to beautifully integrate our latest digital interfaces, premium driving controls and enhanced soft-touch materials."

ALISTER WHELAN CREATIVE DIRECTOR, INTERIOR DESIGN



DESIGN

①

PERFORMANCE

TECHNOLOGY






BY APPOINTMENT TO HM THE QUEEN MANUFACTURERS OF MOTOR VEHICLES JAGUAR LAND ROVER LIMITED COVENTRY BY APPOINTMENT TO HRH THE DUKE OF EDINBURGH MANUFACTURERS OF MOTOR VEHICLES JAGUAR LAND ROVER LIMITED COVENTRY



BY APPOINTMENT TO HRH THE PRINCE OF WALES MANUFACTURERS OF MOTOR VEHICLES JAGUAR LAND ROVER LIMITED COVENTRY







DESIGN

PERFORMANCE

TECHNOLOGY

## DYNAMIC DESIGN

E-PACE is our fresh, bold SUV with a new foil-tipped grille - giving it an even more assertive look. The vehicle's muscular form flows around the wheel arches, creating dramatic curves reminiscent of F-TYPE, our most renowned sports car.

Vehicles shown are from the Jaguar global range. Specifications, options and availability may vary between markets and should be verified with your local Jaguar Retailer. CO<sub>2</sub> and fuel economy figures may vary according to wheel fitment and optional extras fitted.

Features and their availability may differ by vehicle specification and market. Please refer to the Specification and Price Guide for details or contact your local Jaguar Retailer for more information.

VEHICLE SHOWN: E-PACE R-DYNAMIC HSE IN BLUEFIRE BLUE WITH OPTIONAL FEATURES FITTED

PRACTICALITY AND SAFETY



# A STRIKING PRESENCE

Slim and striking with the option of signature double 'J' blades and Animated Directional Indicators, the vehicle's LED lights feature all-new pixel technology\* and the latest in our high beam expertise. They produce a colour of light closer to daylight to help reduce driver fatigue and ensure E-PACE leaves a lasting impression.

\*Optional feature.

VEHICLE SHOWN: E-PACE R-DYNAMIC HSE IN BLUEFIRE BLUE WITH OPTIONAL FEATURES FITTED



DESIGN

仚

PERFORMANCE

TECHNOLOGY

#### PRACTICALITY AND SAFETY





#### GOOD LOOKS. FROM ANY ANGLE.

E-PACE's purposeful stance expresses Jaguar's design credentials, with pronounced rear haunches and sporty characteristics such as the 21" Diamond Turned wheel<sup>1</sup>. These enhance its presence even further. Rear lamp graphics accentuate its posture, with performance-inspired integrated exhausts<sup>2</sup> adding a premium finish.

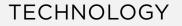
<sup>1</sup>Optional feature, engine dependent. <sup>2</sup>Engine dependent.

①

VEHICLE SHOWN: E-PACE R-DYNAMIC HSE IN BLUEFIRE BLUE WITH OPTIONAL FEATURES FITTED



PERFORMANCE



#### PRACTICALITY AND SAFETY



#### **STEP INTO YOUR OWN WORLD**

Inside E-PACE's design-focused environment, everything has a specific purpose, style and sense of refinement. This allows for class-leading small item stowage, perfect for day-to-day use. The embossed leaper headrest detail and Chrome accents make the everyday more special. You can choose to accentuate the space using considered materials and bold colourways. Our R-DYNAMIC model includes sport seats with contrast stitching. You can choose to design your interior, your way.

VEHICLE SHOWN: E-PACE R-DYNAMIC HSE WITH CLOUD PERFORATED WINDSOR LEATHER SPORT SEATS WITH EBONY/CLOUD INTERIOR. OPTIONAL FEATURES ALSO FITTED

DESIGN

①

PERFORMANCE

TECHNOLOGY

#### PRACTICALITY AND SAFETY

#### SIT BACK AND SETTLE IN

In E-PACE, every component you can see and touch has been meticulously designed to deliver a refined experience. The all-new Drive Selector with cricket ball stitching, an 11.4" Touchscreen and a leather grab handle reiterate the driver focus. Overhead, a panoramic roof\* floods the space with natural light. This space is a haven.

\*Optional feature.

①

In-car features should be used by drivers only when safe to do so. Drivers must ensure they are in full control of their vehicle at all times.

VEHICLE SHOWN: E-PACE R-DYNAMIC HSE WITH CLOUD PERFORATED WINDSOR LEATHER SPORT SEATS WITH EBONY/CLOUD INTERIOR. OPTIONAL FEATURES ALSO FITTED

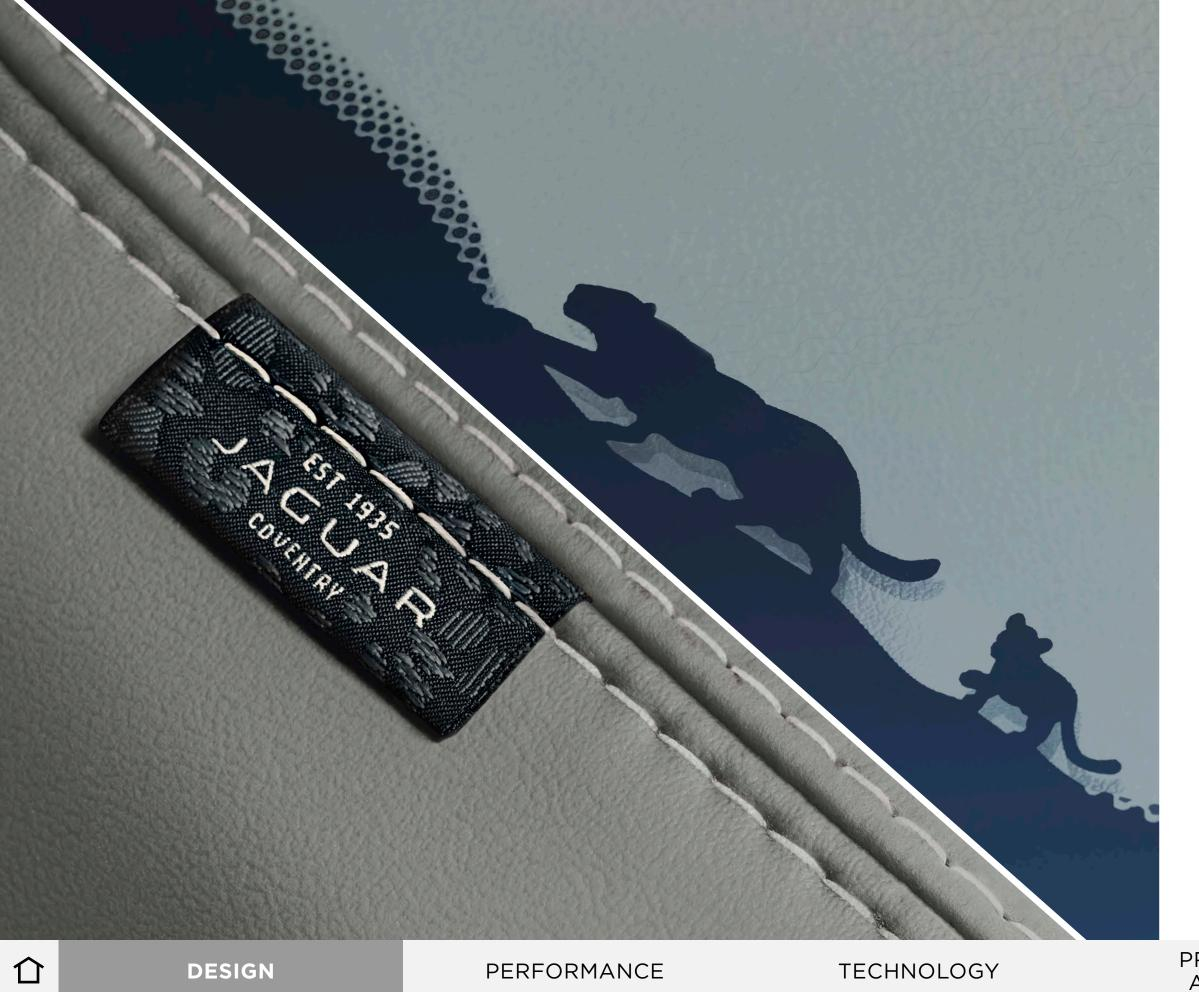


DESIGN

PERFORMANCE

TECHNOLOGY

#### PRACTICALITY AND SAFETY



# DETAILS MAKE THE DIFFERENCE

Allow your eyes to follow the contours around the cabin. You'll notice the seating is crafted from sustainable materials, or a choice of leather upholstery\* for added sophistication. Whilst such touches as woven labels with a Jaguar print match the detail of the cupholder tray. A subtle cub graphic on both the windscreen and the puddle lamp add to the vehicle's character. There is so much to enjoy.

\*Optional feature.



# POWER. PERFORMANCE. PRECISION.

With power, driving pleasure and fuel economy, a selection of engines are available to complement your style. Choose from our new Plug-in Hybrid (PHEV) 3-cylinder Petrol, 4-cylinder Petrol, or our 4-cylinder Diesel – fitted with Mild Hybrid (MHEV) technology. This advanced system turns the engine off during low-speed deceleration and harvests kinetic energy to help charge the battery. Such a combination maximises efficiencies, especially during urban driving.

VEHICLE SHOWN: E-PACE R-DYNAMIC HSE IN CALDERA RED WITH OPTIONAL FEATURES FITTED



DESIGN

①

PERFORMANCE

TECHNOLOGY

#### PRACTICALITY AND SAFETY



#### PLUG-IN HYBRID (PHEV)

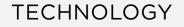
When you drive around town or set off on your daily commute – in All-electric Mode – the system delivers greater efficiencies with fewer emissions. When you combine this with the vehicle's combustion engine, E-PACE readily tackles those longer drives and optimises its performance and fuel consumption, whilst going greener.

VEHICLE SHOWN: E-PACE R-DYNAMIC HSE IN FUJI WHITE WITH OPTIONAL FEATURES FITTED

DESIGN

①

PERFORMANCE



#### PRACTICALITY AND SAFETY

#### SETTING THE PACE

You ask, E-PACE responds. A series of advanced technologies, such as Torque Vectoring by Braking\* and All Surface Progress Control\*, help to maintain control and composure. The optional Adaptive Dynamics\* system rapidly analyses the road surfaces and driving style to deliver a constant connection between road and driver. To further personalise your drive, JaguarDrive Control enables a choice of driving modes and allows you to tailor a 'dynamic' setup. The optional Configurable Dynamics\* allows you to further personalise your E-PACE for a truly exhilarating drive.



\*Engine dependent.



DESIGN

PERFORMANCE

PRACTICALITY AND SAFETY



### ALL-WHEEL, ALL-WEATHER.

. 1

E-PACE's All Wheel Drive (AWD\*) system combines the agility and character of Rear Wheel Drive (RWD) with the added security and traction of AWD. When road conditions become more challenging, the system subtly channels power for optimum traction and more comfortable progress. Then, Jaguar's Intelligent Driveline Dynamics (IDD) sets in. Using sensors measuring throttle and steering inputs to anticipate wheel slip, IDD seamlessly co-ordinates these inputs to distribute torque accordingly. Plus, the all-new Adaptive Surface Response (AdSR\*) system works at all speeds, monitoring the car's environment and adjusting engine and brake settings to maximise grip across most surfaces.

\*Engine dependent.

VEHICLE SHOWN: E-PACE R-DYNAMIC HSE IN CALDERA RED WITH OPTIONAL FEATURES FITTED

DESIGN

PERFORMANCE



945 XBG



PRACTICALITY AND SAFETY



# SIMPLICITY AS STANDARD

No more endless menus. No more fidgety commands. Pivi Pro<sup>1</sup>, Jaguar's impressive and seamless in-car infotainment system, enables you to do 80 percent of most tasks with just one or two taps. All on the home screen. Engineered around a smartphone-like interface, it features an intuitive 11.4" Touchscreen that allows you to go right to what's needed, when you need it. Plus, you can even connect your smartphone<sup>2</sup> and enjoy your favourite compatible apps.



<sup>1</sup>Optional feature. <sup>2</sup>Compatible smartphones only. Your car is prepared for Apple CarPlay. The services offered by Apple CarPlay depend on feature availability in your country, please see **apple.co.uk** for more information. Your car is prepared for Android Auto. The services offered by Android Auto depends on feature availability in your country, please see **android.com** for more information.

All in-car features should be used by drivers only when safe for them to do so. Drivers must ensure they are in full control of the vehicle at all times. Pivi and InControl features, options, third party services and their availability remain market dependent - check with your Jaguar Retailer for local market availability and full terms. Mobile network connectivity cannot be guaranteed in all locations. Information and images displayed in relation to the InControl technology, including screens or sequences, are subject to software updates, version control and other system/visual changes depending on options selected.

# A FULLY CONNECTED JOURNEY





### PREMIUM FUNCTIONALITY

With Pivi Pro<sup>1</sup> you'll enjoy fast start-up and even greater connectivity. With the Remote App<sup>2</sup> as standard, your E-PACE is always in the palm of your hand. Preset your navigation, confirm your vehicle's location, check fuel levels and set the interior temperature - all before you've opened the car door. Along the way, intelligent re-routing can find you the best path to take, as well as updating parking availability, fuel price comparisons, café locations and traffic hotspots. Intelligent and intuitive, it also learns your regular and favourite routes, so that Smart Voice Guidance can make sure your song won't be interrupted with unnecessary instructions. A 12.3" Interactive Driver's Display is optional, as is Head-up Display, which projects key information onto the windscreen in your line of sight, so you can focus on the road ahead.

<sup>1</sup>Connected Navigation will require further subscription after the initial term advised by your Jaguar Retailer. Linked feature in some markets. <sup>2</sup>Remote contains subscription services that can be extended after the initial term advised by your Jaguar Retailer. The Remote App will need to be downloaded from the Apple App Store/ Google Play Store.

In-car features should be used by drivers only when safe to do so. Drivers must ensure they are in full control of the vehicle at all times.

Young Before Your Time 3:42

21°c



DESIGN

 $\square$ 

PERFORMANCE



#### PRACTICALITY AND SAFETY



#### ENTERTAINMENT FOR ALL

DESIGN

 $\square$ 

We know how important it is for you to stay connected. With Pivi Pro's Online Pack with Data Plan<sup>1</sup>, you can enjoy your favourite music streamed from multiple services, including Spotify, TuneIn and Deezer, right through your E-PACE's speakers. As passengers, you can all take full advantage of the optional Wi-Fi Enabled with Data Plan<sup>2</sup>, streaming entertainment with up to 20GB of data per month. Whether that's browsing your socials, playing online games, or immersing yourselves in a movie.

<sup>1</sup>Fair use policy applies. Standard 1 year subscription, which can be extended after the initial term advised by your Jaguar Retailer. <sup>2</sup>Fair use policy applies. After 20GB of data is used within a month, data speeds and functionality on vehicle may reduce for the rest of the month. For details of the Fair Usage Policy associated with this feature, please refer to the InControl Pivi Pro Terms at **jaguar.co.uk** 

PERFORMANCE

TECHNOLOGY



PRACTICALITY

AND SAFETY

# FEEL THE MUSIC WITH MERIDIAN™

Meridian's approach to in-car audio is all about managing the sound stage; intensifying the levels of depth, clarity and realism of the music, by using a combination of advanced acoustic technology and strategically positioned speakers.

Wherever you sit in the car, you'll get the same concert-quality sound. Each strike of the piano, every guitar pick, horn blast, chorus and melody reveals itself with precision and texture, just as the artist intended. It's intimate, dramatic and atmospheric - whether you're enjoying the twists and turns of an open road or stuck in rush-hour traffic.



#### **1. SOUND SYSTEM**

Gives new levels of realism to your favourite music with a combination of speakers, 4-channel amplifier, Audio Equalisation and Dynamic Volume Control.

#### 2. MERIDIAN SOUND SYSTEM

Brings detail and clarity to everyone in the car with strategically arranged speakers and a dual-channel subwoofer to deliver a full, sophisticated sound.

Visuals aim to represent the perceived placement of the musicians based on an occupant seated on the right side of the vehicle.

Meridian is a registered trademark of Meridian Audio Ltd. Trifield and the three fields device is a trademark of Trifield Productions Ltd.

PERFORMANCE



PRACTICALITY

AND SAFETY

#### **3. MERIDIAN SURROUND SOUND SYSTEM**

Enjoy an engaging, authentic concert hall experience as you're enveloped in the fullness and clarity of side, front and rear speakers seamlessly integrated using Trifield<sup>™</sup> technology.



DESIGN

PERFORMANCE

TECHNOLOGY

# **EVERYDAY PRACTICALITY**

Wherever you want to go and whatever you want to take, E-PACE can readily accommodate you, your passengers and your luggage. Its 40:20:40 rear seats allow you to extend the loadspace, with a class-leading maximum width of 1,311mm. Which makes taking those bigger items easier. Now it's up to you how you fill it.

VEHICLE SHOWN: E-PACE R-DYNAMIC SE IN HAKUBA SILVER WITH OPTIONAL FEATURES FITTED







## A PLACE FOR EVERYTHING

E-PACE has plenty of stowage space, including a flexible centre console with a removable cupholder tray, that can also safely store your tablet. Well-placed spaces such as the sculpted door bins ensure you can easily find those items you need to be readily at hand. Two USB sockets are also featured, plus three optional USB sockets<sup>1</sup> for passengers in the back. A wireless charging alcove with signal-boosting technology<sup>2</sup> is incorporated into the cabin space.

<sup>1</sup>Optional feature, model dependent. <sup>2</sup>Compatible smartphones only. Optional feature.



①

PERFORMANCE

PRACTICALITY **AND SAFETY** 



# **SEEING THINGS** DIFFERENTLY

ClearSight interior rear view mirror\* provides you with a completely unobstructed view out of the rear of the vehicle. This up-to-the-minute technology live streams video onto a high-resolution screen on your rear view mirror from a camera pod mounted on top of E-PACE's roof, ensuring constant visibility regardless of what's behind you.

\*Optional feature. Subject to local regulations. If bifocal or varifocal users cannot easily adjust focus on the ClearSight digital rear view image, they may revert to rear view mirror mode at any time.

PRACTICALITY **AND SAFETY** 



#### MEET YOUR SECOND IN COMMAND

E-PACE has a wealth of innovative driver assistance features available as standard, including Front and Rear Parking Aid, Emergency Braking, Cruise Control and Speed Limiter and Lane Keep Assist. From helping you react, to providing additional safety and confidence on the road, every one of these features has been designed and engineered to heighten your enjoyment of the vehicle. Additional driver assistance packs are also available, offering a wider range of advanced features to enhance your driving experience even further.

VEHICLE SHOWN: E-PACE R-DYNAMIC SE IN HAKUBA SILVER WITH OPTIONAL FEATURES FITTED

DESIGN

PERFORMANCE

TECHNOLOGY

PRACTICALITY AND SAFETY 106 TCI

FPAC



## 3D SURROUND CAMERA. IT'S LIKE HAVING EYES EVERYWHERE.

Fitted as standard, 3D Surround Camera helps you see more. New 3D exterior perspectives (three views: 3D Perspective, Junction and Kerb) alongside a 360° overhead view of your E-PACE help you manoeuvre with confidence. Additional driver assistance packs are available, including the Blind Spot Assist Pack\* and Driver Assist Pack\* – consisting of features such as Adaptive Cruise Control. This technology assists acceleration and braking to make motorway driving and heavy traffic situations easier and more comfortable.

\*Linked feature.





E-PACE

E-PACE R-DYNAMIC adds a sportier dimension. Its exterior features Diamond Turned wheels\* and Satin Shadow Atlas grille tips, which highlight a notably more assertive design aesthetic. Inside, you'll find Ebony suedecloth headlining, along with sport seats, contrast stitching and R-DYNAMIC branding throughout.

\*Optional feature, model dependent. VEHICLES SHOWN: E-PACE SE IN FUJI WHITE WITH OPTIONAL FEATURES FITTED AND E-PACE **R-DYNAMIC HSE IN BLUEFIRE BLUE WITH OPTIONAL FEATURES FITTED** 

**YOUR E-PACE** 

DESIGN

 $\square$ 

PERFORMANCE

**TECHNOLOGY** 

# IT'S A MATTER **OF CHOICE**

E-PACE is synonymous with refinement, practicality and a confident drive. Its powerfully compact body features subtle premium touches, such as the Chrome side vents and a foil-tipped mesh grille. Whilst all-new premium LED headlights\* elevate its contemporary appeal. In the cabin, you'll find seating created from highly durable materials, making it an ideal accompaniment to your lifestyle.

# **E-PACE R-DYNAMIC**

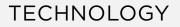


#### **300 SPORT**

300 SPORT has a truly assertive look, accentuated by the Black Exterior Pack and 20" Diamond Turned wheels. Intelligent features such as Configurable and Adaptive Dynamics – as standard – along with Active Driveline, make for a connected and engaging drive, while performance is guaranteed by its 300PS 4-cylinder engine. A host of technology features add even more convenience, with Head-up Display, a powered tailgate and Keyless Entry fitted as standard. Open roads beckon.

VEHICLE SHOWN: E-PACE 300 SPORT IN EIGER GREY WITH OPTIONAL FEATURES FITTED

PERFORMANCE



#### PRACTICALITY AND SAFETY

# CREATE YOUR OWN

 $(\Box)$ 

PERFORMANCE

> COMPARE OUR VEHICLES

 $\bigcirc$ 

> BOOK A TEST DRIVE

TECHNOLOGY

VEHICLE SHOWN: E-PACE R-DYNAMIC SE IN HAKUBA SILVER WITH OPTIONAL FEATURES FITTED

> FIND A RETAILER

 $\odot$ 

DESIGN

6

①

> BUILD YOUR OWN



PRACTICALITY AND SAFETY





#### YOUR E-PACE, YOUR WAY.

Take ownership of your E-PACE by creating a truly personalised vehicle, perfectly suited to your lifestyle and taste. Set yourself apart with exterior accenting, including a Duo Tone front grille – adding even more dynamic emphasis. Fixed side steps, cross bars and a roof-mounted cycle carrier also equip your vehicle for the great outdoors, and the optional Activity Key\* is the perfect accessory for all your adventures. This wearable piece of tech replaces your keys when you can't take them, making life easier.

#### EXPLORE ACCESSORIES

\*Activity Key can be charged in approximately two hours, providing up to ten days battery life. VEHICLE SHOWN: E-PACE SE IN FUJI WHITE WITH OPTIONAL FEATURES FITTED



DESIGN

PERFORMANCE

TECHNOLOGY

PRACTICALITY AND SAFETY

# THE WORLD OF JAGUAR

Your Jaguar drives with an instinct for performance, refined through decades of innovative design and engineering. Power and agility are combined with elegance and grace to deliver a vehicle like no other, a showcase taken even further by Special Vehicle Operations. As a celebration of Jaguar, we've also created a range of experiences and the Jaguar Lifestyle Collection. Added to which, we've even returned to the track with Jaguar Racing. Delve into our world of fearless creativity.











> BOOK AN EXPERIENCE

> SPECIAL VEHICLE OPERATIONS

> THE JAGUAR COLLECTION





11

PERFORMANCE

# Follow us on:

> JAGUAR RACING

















# THE JAGUAR COLLECTION

Dynamic design. It's at the heart of our cars and in every detail of Jaguar's latest collection of apparel and lifestyle accessories for all the family.

Jaguar Junior Ride-on Car - Created for kids and modelled on a real Jaguar. Complete with working front and rear LED lights, soft-touch seat and low-noise tyres. Takes three AA batteries (not included). Suitable for children aged 18-36 months.

**Growler Graphic Cap** - A comfortable cotton cap with silicone growler logo on the front. Features contrast panels with reflective piping, embroidered Jaguar wordmark to the rear, and leaper branded adjuster.

**Stainless Steel Travel Flask** – Inspired by Jaguar interiors, this smart travel flask features a start/stop ignition button to the lid, with an easy-grip finish.

**Pocket Umbrella** – Handy travel umbrella. Aluminium construction with a soft-touch handle. **Leather Loop Keyring** – Brushed metal keyring with leather loop. Pull-and-twist key lock mechanism.

**Polarised Performance Sunglasses** – High-performance polarised sunglasses for all your activities. Features leaper logo to the corner of the lens.

#### **EXPLORE THE COLLECTION**

DESIGN

11

PERFORMANCE

**TECHNOLOGY** 



# AT YOUR SERVICE

As well as providing a range of exclusive services and lifestyle products, the World of Jaguar makes owning and driving carefree and easy.

> CUSTOMER SERVICE

> ROADSIDE ASSISTANCE

> FINANCIAL SERVICES

> FLEET & BUSINESS

#### **IMPORTANT NOTICE**

Jaguar Land Rover Limited is constantly seeking ways to improve the specification, design and production of its vehicles, parts and accessories and alterations take place continually. Whilst every effort is made to produce up-to-date literature, this brochure should not be regarded as an infallible guide to current specifications or availability, nor does it constitute an offer for the sale of any particular vehicle, part or accessory. Distributors and Retailers are not agents of Jaguar Land Rover Limited by any express or implied undertaking or representation.

#### COLOURS

Images are provided for illustrative purposes only. Colours reproduced on-screen may vary compared to actual finish. The company reserves the right to alter or withdraw any colour finish without notice. Some of these colours may not be obtainable in your country. Please check availability of colours and current specifications with your Jaguar Retailer. Distributors and Retailers are not agents of Jaguar Land Rover Limited and have absolutely no authority to bind Jaguar Land Rover Limited to any express or implied undertaking or representation.

#### **ENVIRONMENTAL INNOVATION AT JAGUAR**

Jaguar is committed to reducing dependency on fossil fuels, using fewer natural resources and creating less waste as part of our approach to responsible and sustainable business development.

Search 'Jaguar Environmental Innovation' for more details.

Castrol EDGE Professional exclusively recommended by Jaguar. Meridian™ is the registered trademark of Meridian Audio Ltd. HomeLink® is the registered trademark of Gentex Corporation. The Bluetooth® wordmark and logos are owned by the Bluetooth SIG, Inc. and any use of such marks by Jaguar Land Rover Limited is under license. iPhone and Apple CarPlay are trademarks of Apple Inc., registered in the US and other countries.

The navigation system must always be used in conditions that will not affect the driver's ability to drive safely or affect the safety of other road users. Android Auto is a trademark of Google Inc.

Jaguar Land Rover Limited Registered Office: Abbey Road, Whitley, Coventry, CV3 4LF, United Kingdom Registered in England Number: 1672070 jaguar.co.uk

© Copyright Jaguar Land Rover Limited 2020

11

TECHNOLOGY

#### PRACTICALITY AND SAFETY



# **TECHNICAL SPECIFICATION**



	DIESEL	C	DIESEL MHEV
POWERTRAIN	D165	D165	D200
Mild Hybrid Electric Vehicle (MHEV)	_		
Transmission	Manual	Automatic	Automatic
Driveline: All Wheel Drive (AWD) or Front Wheel Drive (FWD)	FWD	AWD	AWD
Maximum power (PS/kW/rpm)	163/120/3,750	163/120/3,750	204/150/3,750
Maximum torque (Nm/rpm)	380/1,500-2,500	380/1,500-2,500	430/1,750-2,500
Capacity (cc)	1,997	1,997	1997
No. of cylinders/Valves per cylinder	4/4	4/4	4/4
Cylinder layout	In-line	In-line	In-line
Bore/stroke (mm)	83/92.31	83/92.31	83/92.31
Compression ratio (:1)	16.5+/-0.5	16.5+/-0.5	16.5+/-0.5
PERFORMANCE			
Acceleration (secs) 0-60mph (0-100 km/h)	9.5 (10)	9.2 (9.8)	7.9 (8.4)
Maximum speed mph (km/h)	128 (206)	124 (200)	131 (211)
BRAKES			
Front type	-	Sliding Caliper, Vented Disc n Sliding Caliper, Vented Disc	Twin Piston Sliding Caliper, Vented Disc
Front diameter (mm)		els - 325 heels - 349	349
Rear type	Single Piston Slidin	g Caliper, Solid Disc	Single Piston Sliding Caliper, Solid Disc
Rear diameter (mm)	300	300	300
Park Brake	Integrated mo	otor-on caliper	Integrated motor-on caliper

	DIESEL	DIESEL MHEV	
WEIGHTS (kg)*	D165	D165	D200
Unladen weight (EU)**	1,809	1,916	1,952
Unladen weight (DIN)†	1,734	1,841	1,877
Gross Vehicle Weight (GVW)	2,360	2,470	2,470
TOWING (kg)			
Unbraked trailer	750	750	750
Maximum towing	1,600	1,800	2,000
Maximum coupling point (nose weight)	100	100	100
Maximum vehicle and trailer combination	3,960	4,270	4,470
ROOF CARRYING (kg)			
Maximum roof load (including cross bars)	75	75	75

			DIESEL	DIESEL	. MHEV
FUEL ECONOMY			D165	D165	D200
Fuel tank especity us	aabla litraa	Large	65	65	65
Fuel tank capacity - us	eable litres	Eco	54	54	54
Diesel Particulate Filter	(DPF)				
WLTP*					
	Low	mpg (l/100km)	37.3-34.0 (7.6-8.3)	38.8-36.4 (7.3-7.8)	38.4-36.3 (7.4-7.8)
	Medium	mpg (l/100km)	47.1-41.1 (6.0-6.9)	43.4-39.5 (6.5-7.1)	42.9-39.2 (6.6-7.2)
WLTP Consumption	High	mpg (l/100km)	54.1-47.8 (5.2-5.9)	50.7-46.4 (5.6-6.1)	50.3-45.7 (5.6-6.2)
	Extra High	mpg (l/100km)	45.9-40.3 (6.2-7.0)	42.5-39.2 (6.7-7.2)	42.2-38.2 (6.7-7.4)
	Combined	mpg (l/100km)	46.9-41.4 (6.0-6.8)	44.3-40.8 (6.4-6.9)	43.9-40.1 (6.4-7.0)
WLTP CO <sub>2</sub> Emissions	Combined	(g/km)	158-179	167-182	169-185

Standard.

\*WLTP is the new official EU test used to calculate standardised fuel consumption and CO<sub>2</sub> figures for passenger cars. It measures fuel, energy consumption, range and emissions. This is designed to provide figures closer to real-world driving behaviour. It tests vehicles with optional equipment and with a more demanding test procedure and driving profile. Figures are shown as a range under WLTP testing measures. The lowest figures refer to the most economical/lightest set of options. The highest figures refer to the least economical/heaviest set of options. WLTP legislation dictates that where there is <5g CO<sub>2</sub> variance between the lowest and highest figures, only the highest is declared.

	PETROL MHEV		
POWERTRAIN	P200	P250	
Mild Hybrid Electric Vehicle (MHEV)			
Transmission	Automatic	Automatic	
Driveline: All Wheel Drive (AWD) or Front Wheel Drive (FWD)	AWD	AWD	
Maximum power (PS/kW/rpm)	200/147/5,500	249/184/5,500	
Maximum torque (Nm/rpm)	320/1,200-4,000	365/1,300-4,500	
Capacity (cc)	1,997.34	1,997.34	
No. of cylinders/Valves per cylinder	4/4	4/4	
Cylinder layout	In-line	In-line	
Bore/stroke (mm)	83/92.29	83/92.29	
Compression ratio (:1)	10.5+/-0.5	10.5+/-0.5	
PERFORMANCE			
Acceleration (secs) 0-60mph (0-100 km/h)	8.0 (8.5)	7.0 (7.5)	
Maximum speed mph (km/h)	132 (212)	142 (229)	
BRAKES			
Front type	17″ wheels - Single Piston Sliding Caliper, Vented Disc 18″ - 21″ wheels - Twin Piston Sliding Caliper, Vented Disc	Twin Piston Sliding Caliper, Vented Disc	
Front diameter (mm)	17" wheels - 325 18" - 21" wheels - 349	349	
Rear type	Single Piston Sliding Caliper, Solid Disc	Single Piston Sliding Caliper, Vented Disc	
Rear diameter (mm)	300	325	
Park Brake	Integrated motor-on caliper	Integrated motor-on caliper	

	PETROL MHEV		
WEIGHTS (kg)*	P200	P250	
Unladen weight (EU)**	1,847	1,889	
Unladen weight (DIN) <sup>+</sup>	1,772	1,814	
Gross Vehicle Weight (GVW)	2,430	2,430	
TOWING (kg)			
Unbraked trailer	750	750	
Maximum towing	1,800	1,800	
Maximum coupling point (nose weight)	100	100	
Maximum vehicle and trailer combination	4,230	4,230	
ROOF CARRYING (kg)			
Maximum roof load (including cross bars)	75	75	

1HEV	
------	--

			PETRO	L MHEV
		P200	P250	
Fuel tank capacity - us	eable litres		67	67
Diesel/Gasoline Particu	ılate Filter (DPF/GI	PF)		
WLTP*				
	Low	mpg (l/100km)	23.8-22.4 (11.9-12.6)	23.7-22.4 (11.9-12.6)
	Medium	mpg (l/100km)	32.2-29.6 (8.8-9.5)	32.1-29.6 (8.8-9.5)
WLTP Consumption	High	mpg (l/100km)	37.3-34.1 (7.6-8.3)	37.1-34.0 (7.6-8.3)
	Extra High	mpg (l/100km)	31.7-28.7 (8.9-9.8)	31.7-28.7 (8.9-9.9)
	Combined	mpg (l/100km)	31.9-29.2 (8.9-9.7)	31.8-29.2 (8.9-9.7)
WLTP CO <sub>2</sub> Emissions	Combined	(g/km)	200-218	200-218

#### Standard.

\*WLTP is the new official EU test used to calculate standardised fuel consumption and CO<sub>2</sub> figures for passenger cars. It measures fuel, energy consumption, range and emissions. This is designed to provide figures closer to real-world driving behaviour. It tests vehicles with optional equipment and with a more demanding test procedure and driving profile. Figures are shown as a range under WLTP testing measures. The lowest figures refer to the most economical/lightest set of options. The highest figures refer to the least economical/heaviest set of options. WLTP legislation dictates that where there is <5g CO<sub>2</sub> variance between the lowest and highest figures, only the highest is declared.

[1]The figures provided are manufacturer's estimates and will be replaced with the official EU test figures as soon as they are available. For comparison purposes only. Real world figures may differ. CO<sub>2</sub> and fuel economy figures may vary according to factors such as driving styles, environmental conditions, load, wheel fitment and accessories.

	PETROL MHEV	PETROL PHEV
POWERTRAIN	P300	P300e
Mild Hybrid Electric Vehicle (MHEV)		_
Transmission	Automatic	Automatic
Driveline: All Wheel Drive (AWD)	AWD	AWD
Maximum power (PS/kW/rpm)	300/221/5,500	309/227/5,500*
Maximum torque (Nm/rpm)	400/1,500-4,500	540/1,600-4,500*
Capacity (cc)	1,997.34	1,498
No. of cylinders/Valves per cylinder	4/4	3/4
Cylinder layout	In-line	In-line
Bore/stroke (mm)	83/92.29	83/92.29
Compression ratio (:1)	10.5+/-0.5	10.5+/-0.5
PERFORMANCE		
Acceleration (secs) 0-60mph (0-100 km/h)	6.6 (6.9)	6.1 (6.5)
Maximum speed mph (km/h)	150 (241)	134 (216)
ELECTRIC MOTOR DATA		
Maximum power (PS/kW)	_	109/80
Maximum torque (Nm)	_	260
BRAKES		
Front type	Twin Piston Sliding Caliper. Vented Disc	Twin Piston Sliding Caliper. Vented Disc
Front diameter (mm)	349	349
Rear type	Single Piston Sliding Caliper. Vented Disc	Single Piston Sliding Caliper. Vented Disc
Rear diameter (mm)	325	325
Park Brake	iEPB. motor on caliper	iEPB. motor on caliper

	PETROL MHEV	PETROL PHEV
WEIGHTS (kg)*	P300	P300e
Unladen weight (EU)**	1,952	2,173
Unladen weight (DIN) <sup>+</sup>	1,877	2,098
Gross Vehicle Weight (GVW)	2,450	2,670
TOWING (kg)		
Unbraked trailer	750	750
Maximum towing	1,800	1,600
Maximum coupling point (nose weight)	100	100
Maximum vehicle and trailer combination	4,250	4,270
ROOF CARRYING (kg)		
Maximum roof load (including cross bars)	75	75

			PETROL MHEV	PETROL PHEV
		P300	P300e	
Fuel tank capacity - us	eable litres		67	57,6
Gasoline Particulate Fil	ter (GPF)			
EV Range TEH Combin	ed (WLTP*) miles/	ĺkm	_	34/55
WLTP*				
	Low	mpg (l/100km)	23.3-22.8 (12.1-12.4)	-
	Medium	mpg (l/100km)	31.0-29.1 (9.1-9.7)	_
WLTP Consumption	High	mpg (l/100km)	36.9-34.1 (7.6-8.3)	-
	Extra High	mpg (l/100km)	31.2-28.5 (9.1-9.9)	_
	Combined	mpg (l/100km)	31.3-29.2 (9.0-9.7)	141 (2.0)
WLTP CO <sub>2</sub> Emissions	Combined	(g/km)	204-218	44

■ Standard – Not available.

\*WLTP is the new official EU test used to calculate standardised fuel consumption and CO<sub>2</sub> figures for passenger cars. It measures fuel, energy consumption, range and emissions. This is designed to provide figures closer to real-world driving behaviour. It tests vehicles with optional equipment and with a more demanding test procedure and driving profile. Figures are shown as a range under WLTP testing measures. The lowest figures refer to the most economical/lightest set of options. The highest figures refer to the least economical/heaviest set of options. WLTP legislation dictates that where there is <5g CO<sub>2</sub> variance between the lowest and highest figures, only the highest is declared.

# **E-PACE** - DIMENSIONS

#### Vehicle Height - 1,648mm

#### Headroom

Maximum front/rear headroom With Fixed metal roof fitted 976/974mm With Panoramic roof fitted 996/970mm

#### Legroom

Maximum front legroom (Manual) 1,018mm Maximum front legroom (Automatic) 1,030mm Maximum rear legroom 872mm

#### Loadspace Capacity

Height 705mm, Width 1,311mm Loadspace width between arches 1,057mm Maximum loadspace volume behind first row Dry\* 1,170 litres, Wet\*\* 1,386 litres Maximum loadspace volume behind second row Dry\* 494 litres, Wet\*\* 601 litres

#### **Turning Circle**

Kerb-to-kerb 11.63m Wall-to-wall 12m Turns lock-to-lock 2.31 Overall Width (inc. mirrors) 2,088m (mirrors folded) 1,984mm



17" - 18" wheels - 1,625mm 19" - 21" wheels - 1,635mm



17" - 18" wheels - 1,624mm 19" - 21" wheels - 1,634mm



\*Dry: Volume as measured with VDA-compliant solid blocks (200mm x 50mm x 100mm). \*\*Wet: Volume as measured by simulating the loadspace filled with liquid.

Dimensions were measured with vehicle at unladen weight.

